



U.S. Citizenship and Immigration Services

**Reading Vocabulary** 

for the New Naturalization Test

M-715 (03/09)

#### **USCIS Reading Vocabulary Flash Cards for the New Naturalization Test**

The USCIS Reading Vocabulary Flash Cards will help immigrants study for the English reading portion of the new naturalization test. These flash cards contain all the words found in the English reading portion of the new naturalization test. The flash cards can be used in the classroom as an instructional tool for citizenship preparation or as a resource for self-study. The content focuses on civics and history topics.

Using a pencil, there is space on the back of each card next to the vocabulary word where students may practice writing the word in English or in their own language. Below the vocabulary word, students may practice writing a sentence with the newly learned vocabulary word.


For additional practice, there are several blank cards at the back of the reading section. Students may practice writing the newly learned vocabulary words into sentences on these blank cards.

Each reading test administered to an applicant will contain no more than three (3) sentences. An applicant must read one (1) out of three (3) sentences correctly to demonstrate an ability to read in English. To help an applicant prepare, these flash cards contain all the words found in the English reading portion of the new naturalization test. The content focuses on civics and history topics.

#### **Image Sources for the Reading Vocabulary Flash Cards**

Abraham Lincoln—Courtesy of the Library of Congress, LC-USZC4-2777. George Washington—Courtesy of the Library of Congress, LC-USZC4-11107. Congress—Courtesy of the Architect of the Capitol. Father of Our Country—Courtesy of the National Archives, NARA File # 066-G-15D-25. right—Courtesy of the Library of Congress, LC-DIG-ppmsca-04300. Senators—Courtesy of the U.S. Senate Photo Studio, the Senators of the 110th Congress. Columbus Day—Courtesy of the Library of Congress, LC-DIG-pga-02388. Thanksgiving—Courtesy of the Library of Congress, LC-USZC4-4961.

# Instructions for folding the cards

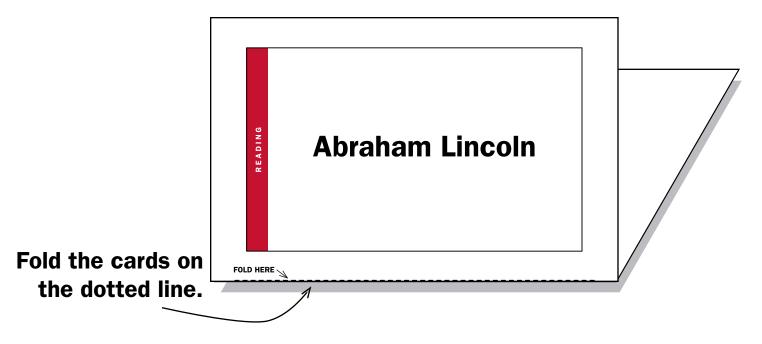


Print the cards on 8 1/2" x 11" paper.

Fold to make flash cards.

Fasten the two sides together with tape, glue or staples.

Use as a study tool. Using a pencil, there is space on the back of each card next to the vocabulary word where students may practice writing the word in English or in their own language. Below the vocabulary word, students may practice writing a sentence with the newly learned vocabulary word.



## **Reading Vocabulary Summary**

READING

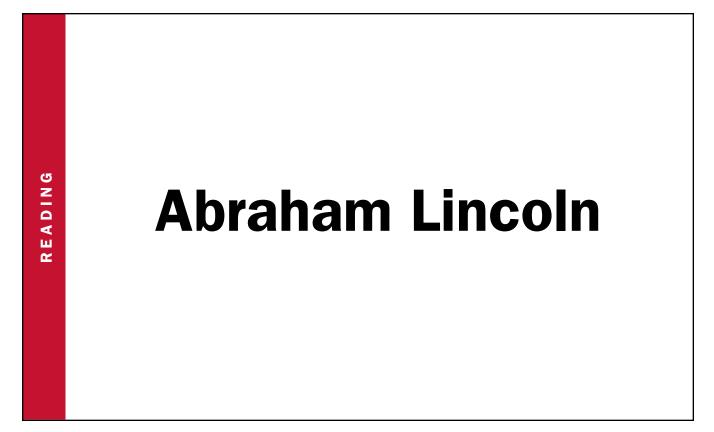
PEOPLE Abraham Lincoln George Washington CIVICS American flag Bill of Rights capital citizen city Congress country Father of Our Country government President right Senators state/states White House **PLACES** America United States U.S. **HOLIDAYS** Presidents' Day Memorial Day

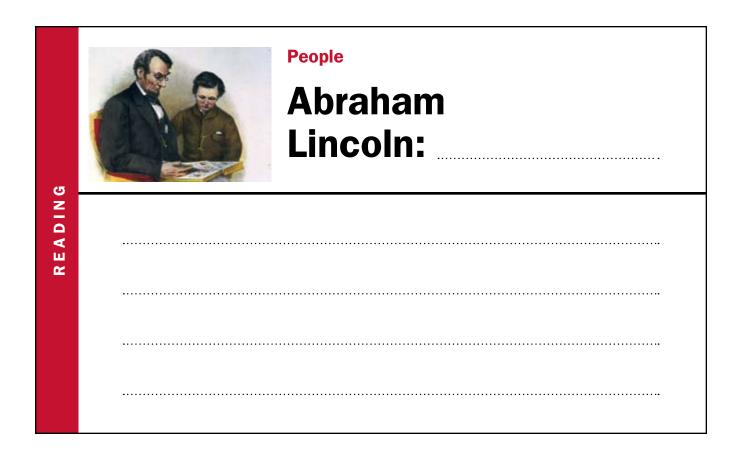
Flag Day

Independence Day Labor Day Columbus Day Thanksgiving **QUESTION WORDS** How What When When Where Who

Why

<b>Reading Vo</b>	cabulary Summary (	continued)
VERBS	OTHER (FUNCTION)	OTHER (CONTENT)
can	a	colors
come	for	dollar bill
do/does	here	first
elects	in	largest
have/has	of	many
is/are/was/be	on	most
lives/lived	the	north
meet	to	one
name	we	people
рау		second
vote		south
want		



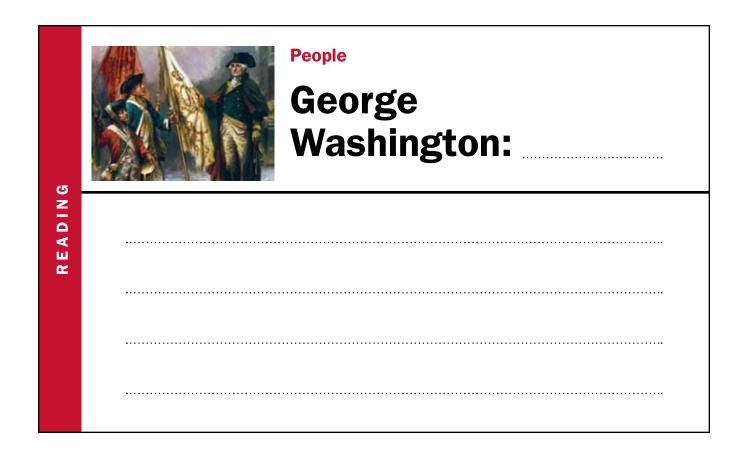


# **George Washington**

#### FOLD HERE \


EADING

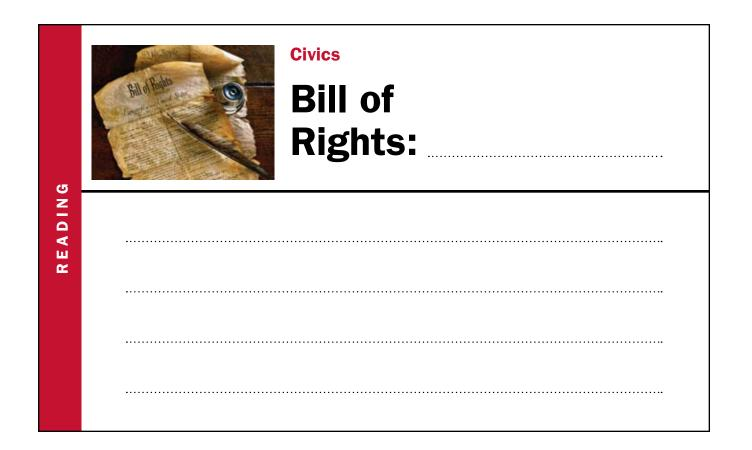
R











	Civics
	capital:
EADING	
æ	

- - - - - -

- - - -

	Civics
IJ	citizen:
READIN	

\_ \_ \_ \_ \_ \_ \_ \_ \_ \_ \_


-

\_ \_ \_ \_ \_ \_ \_ \_ \_

	Civics
5	city:
READING	
~	

\_ \_ \_ \_

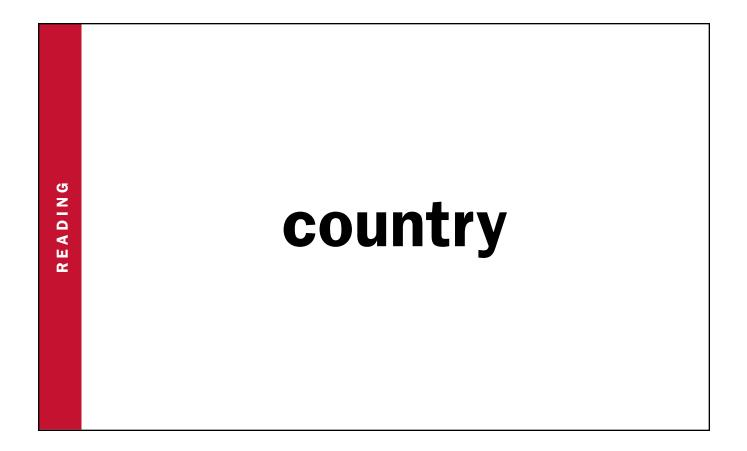
\_ \_ \_ \_



# 

	Civics
G	Congress:
EADIN	
~	

----



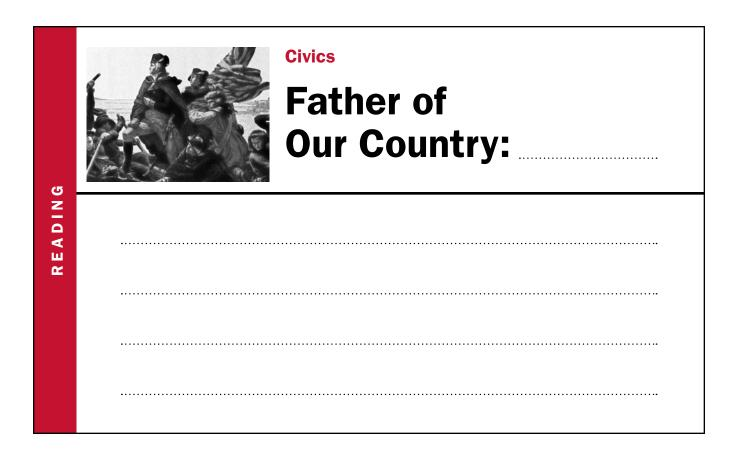
## 


	Civics
(5	country:
EADING	
~	

# Father of Our Country

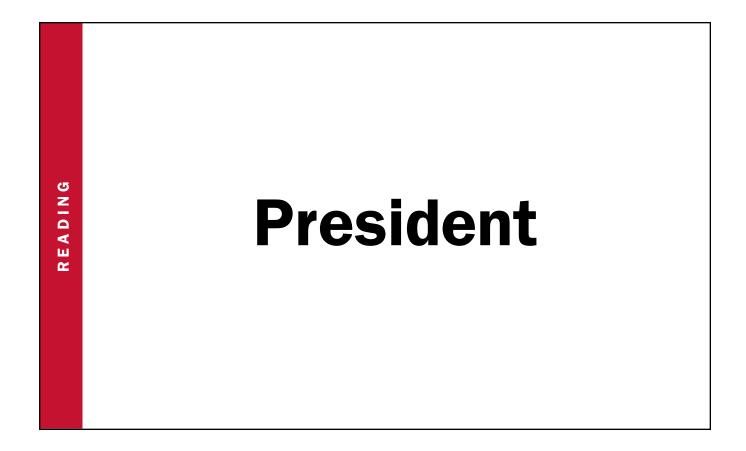
#### FOLD HERE <

READING





	Civics
	government:
EADING	
R	



	Civics
	President:
EADING	
~	

# 

	Civics
G	right:
EADING	
~	

\_ \_ \_ \_ \_ \_ \_ \_ \_ \_ \_ \_ \_ \_

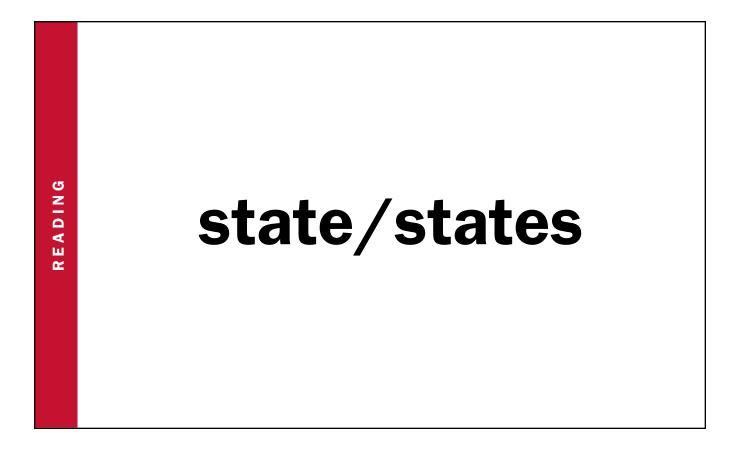
- - - -

READING	Senators

	Civics
ۍ ا	Senators:
EADIN	
æ	

-----


\_ \_ \_ \_ \_ \_ \_ \_ \_



5	Civics state/ states:
EADIN	
8	



	Civics
G	White House:
EADIN	
8	



	Places
G	America:
E A D I N (	
8	





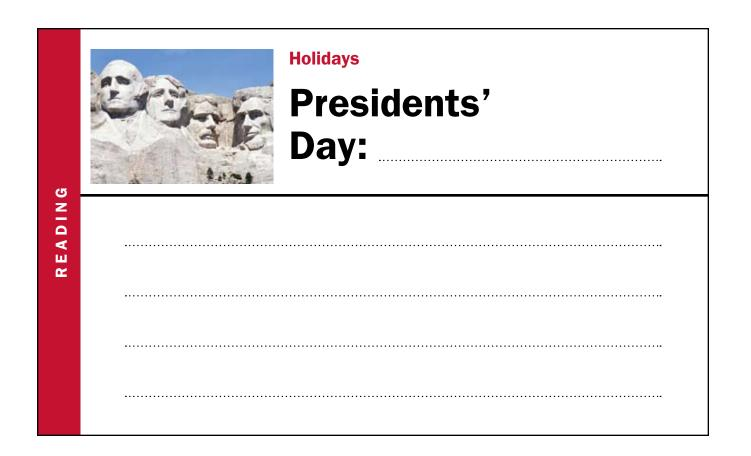
READING	U.S.

	Places
	U.S.:
EADING	
8	

----

- - - -







#### 

J	Holidays Memorial Day:
EADIN	
8	



	Holidays
G	Flag Day:
E A D I N (	
8	

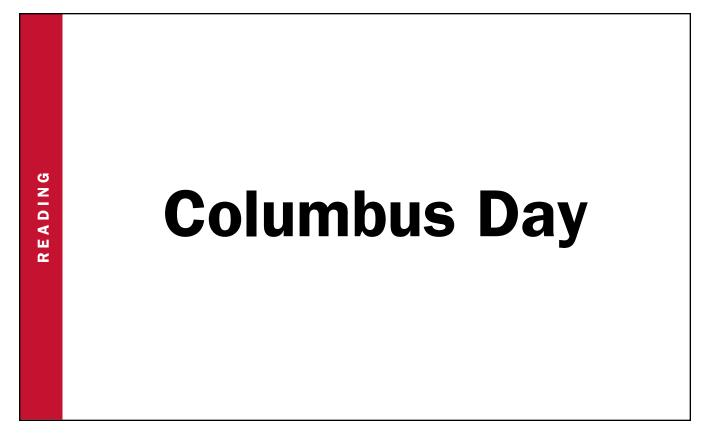


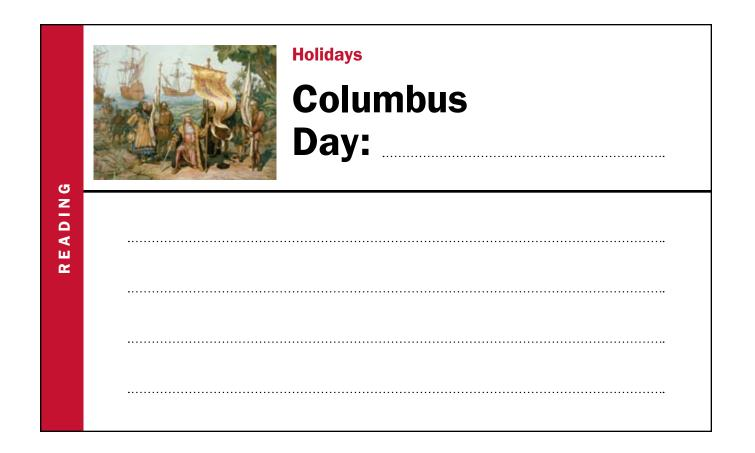




## 

J	Holidays LABOR DAY Holidays Labor Day:
EADIN	
æ	







## 

	Holidays
	Thanksgiving:
EADING	
£	

How	
-----	--

	Question Words
IJ	How:
EADIN	
æ	

\_ \_ \_ \_ \_ \_

- - - -

READING	What

	Question Words
S.	What:
EADIN	
R	

READING	Question Words
	When:

	Question Words
READING	Where:

READING	Who

READING	Question Words
	Who:

- -

\_ \_ \_ \_

	Question Words
READING	<b>Why:</b>

\_ \_ \_

\_ \_ \_ \_

READING	can

	Verbs
5	can:
EADING	
R	

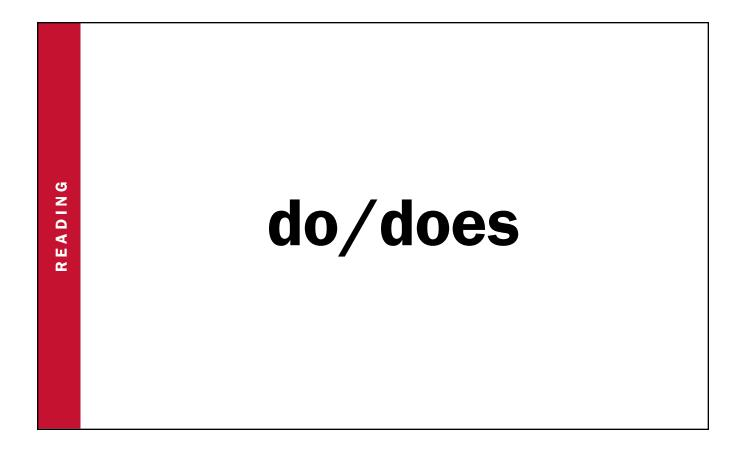
- -

\_ \_ \_ \_

READING	come

	Verbs
5	come:
EADING	
R	

- - - -



	Verbs
5	do/does:
EADING	
R	

\_ \_ \_ \_ \_ \_ \_ \_ \_ \_

READING	elects

	Verbs
IJ	elects:
EADIN	
R	

\_ \_ \_

\_ \_ \_ \_ \_ \_ \_ \_ \_

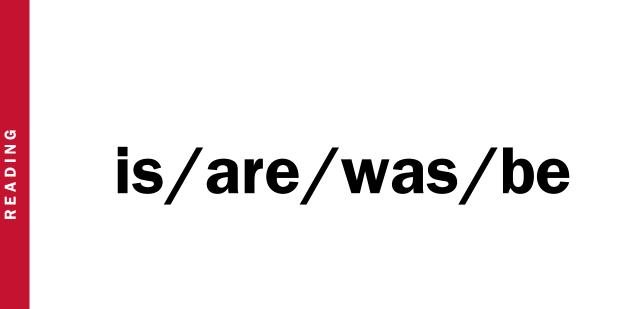
	Verbs
READING	have/has:

\_ \_ \_ \_ \_ \_ \_ \_ \_ \_

-

\_ \_ \_ \_

\_ \_ \_ \_



	Verbs
9	is/are/was/be:
EADIN	
R	

READING	lives/lived

	Verbs
READING	lives/lived:

\_ \_ \_ \_ \_ \_ \_ \_ \_ \_

-

\_ \_ \_ \_ \_ \_ \_ \_ \_

READING	meet

	Verbs
5	meet:
EADING	
R	

- - - -

READING	name

	Verbs
IJ	name:
EADIN	
R	

\_ \_ \_

\_ \_ \_ \_ \_ \_ \_ \_ \_

READING	pay

	Verbs
5	pay:
EADING	
R	

----

\_ \_ \_ \_ \_ \_ \_ \_ \_

	Verbs
5	vote:
EADING	
R	

- -

\_ \_ \_ \_

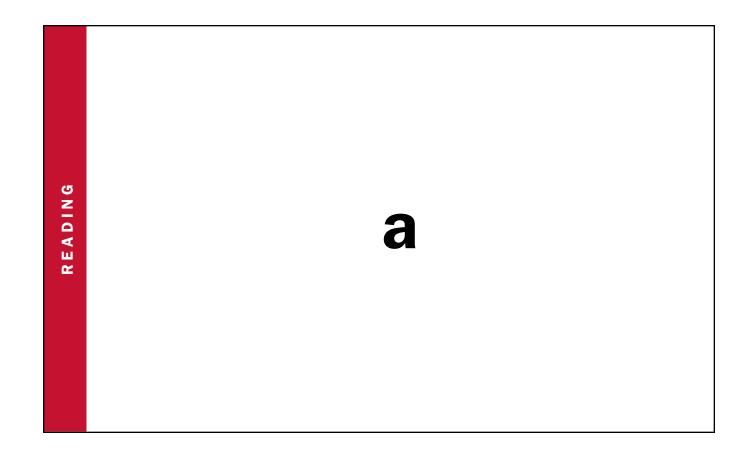
READING	want

	Verbs
9	want:
EADING	
R	

\_ \_ \_ \_

\_ \_ \_ \_

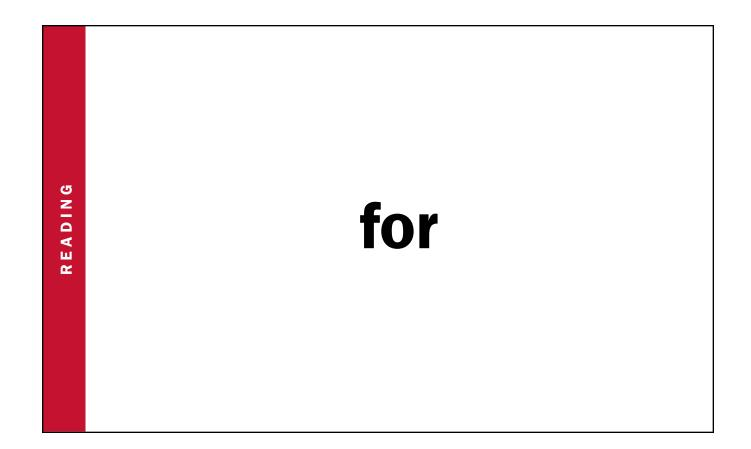
\_ \_ \_ \_



	Other (Function)
5	a:
E A D I N G	
R	

\_ \_ \_ \_ \_ \_ \_ \_ \_ \_

\_




	Other (Function)
5	for:
EADING	
R	

\_ \_ \_ \_

\_

	Other (Function)
G	here:
EADIN	
~	

- -- -

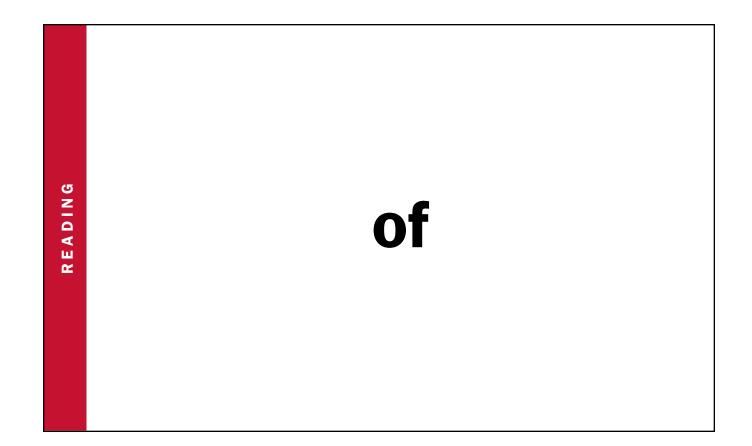


	Other (Function)
5	in:
EADING	
R	

\_ \_ \_ \_ \_

\_

\_



	Other (Function)
5	of:
EADING	
R	

\_ \_

----

\_

	Other (Function)
IJ	on:
EADIN	
R	

----


READING	the

	Other (Function)
9	the:
EADIN	
R	

\_ \_ \_ \_ \_ \_

\_

\_ \_ \_ \_ \_ \_ \_ \_ \_



	Other (Function)
5	to:
EADING	
R	

-----

\_ \_



	Other (Function)
5	we:
EADING	
R	

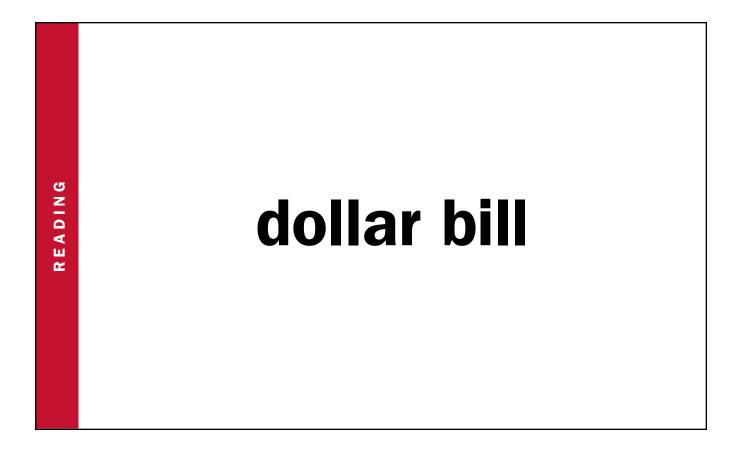
\_ \_ \_ \_ \_ \_ \_ \_ \_ \_ \_ \_ \_

\_ \_

	Other (Content)
G	colors:
EADING	
R	

----

- - - -



	Other (Content)
ß	dollar bill:
EADIN	
~	

	Other (Content)
g	first:
EADIN	
R	

\_ \_ \_ \_

\_ \_ \_ \_ \_ \_ \_ \_ \_



	Other (Content)
IJ	largest:
EADIN	
æ	

READING	many

	Other (Content)
IJ	many:
EADIN	
æ	

READING	most

	Other (Content)
IJ	most:
R E A D I N (	

-

	Other (Content)
ۍ ا	north:
EADING	
æ	

\_ \_ \_ \_ \_ \_ \_

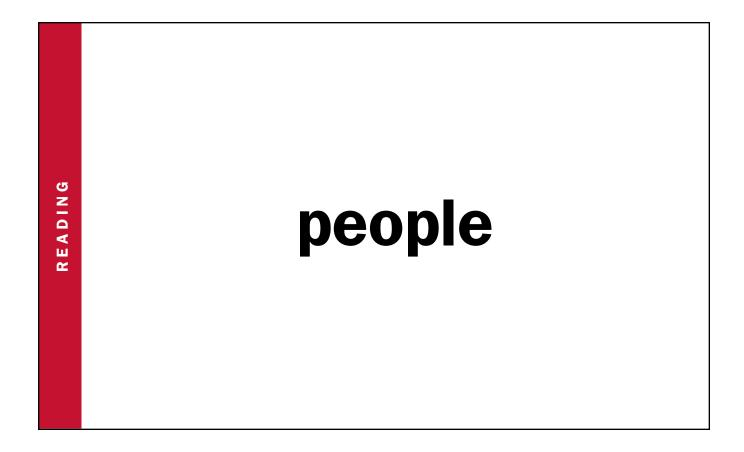
-

. . . . . . . .

	Other (Content)
G	<b>1</b> one:
ADIN	
RE	

----

- - - -



	Other (Content)
G	people:
EADING	
8	

READING	second

	Other (Content)
EADING	second:
æ	

	Other (Content)
G	south:
EADING	
æ	

----

- - - -

Practice Card

	Practice Card
G	
EADIN	
RE	

\_ \_ \_ \_ \_

-

Practice Card

	Practice Card
G	
EADIN	
RE	

\_ \_ \_ \_ \_

-